

EST. 1980







EST. 1980

As the most experienced supplier and manufacturer of FUN in the U.S. Parks and Recreation market, WhiteWater supports our clients in building and enhancing healthy and vibrant communities!

We strive to create the most exhilarating experience for your guests with a priority to provide attractions of the highest safety and quality for all ages, spaces, and budgets. With the ability to customize and mix waterslides including the world's first waterslide gaming experience, Slideboarding, with AquaPlay™ multi-level interactive structures, AquaSpray™ interactive spray elements, and AquaCourse™, the number of thrilling aquatic combinations are endless!



















Body Slides

Inner Tube

Iconic Slides

Slideboarding

Kids' Slides

AquaPlay™

AquaCourse™

Theming

 $\mathsf{AquaSpray}^{\scriptscriptstyle\mathsf{TM}}$

1 WhiteWater U.S. Parks and Recreation Guide 2

Body Slides

Tried, tested, and true favorites! Our designers have mastered the art of slide path design by creating custom-fit waterslides for tight spaces. No matter the size of the facility, fast or slow, open or enclosed, WhiteWater delivers a full range of experiences and the ultimate waterslide to fit your requirements.





Pool Sider Typical Height: 10-35 ft Typical Length: 50-200 ft Width: 36 in

Slope: 14%

Guests/Hour: 240 riders Speed: 14-18 f/s

AquaTube™ Typical Height: 10-35 ft Typical Length: 50-300 ft Width: 32 in

Slope: 15-22% Guests/Hour: 240 riders Speed: 14-18 f/s


Giant Slide

Typical Height: 25-50 ft
Typical Length: 200-400 ft
Width: 44 in

Slope: 12-13%

Guests/Hour: 240 riders Speed: 14-18 f/s





SilkTek™ is WhiteWater's latest fiberglass technology. Using a closed-moulded process (RTM), we engineer the ultimate waterslide that is smooth and shiny inside and out, easier to maintain and has perfectly uniform joints.

Maximizing Capacity, Safety



Inner Tube

Over 1,000 installations worldwide! Using a series of slide path designs and a combination of open and enclosed flumes, the highly popular inner tube complex offers a variety of exciting twists, turns and drops to create an experience suitable for guests of all ages. Our slide paths are designed to fit distinct site characteristics and create unique ride experiences, dependent on your requirements.









Inner Tube CTR-140 (open flume) Typical Height: 25-50 ft Typical Length: 250-450 ft Width: 4 ft 6 in Slope: 11-12% Guests/Hour: 480 riders Speed: 22 f/s

Inner Tube CTR-210 (open flume) Typical Height: 25-50 ft Typical Length: 250-450 ft Width: 7 ft Slope: 10.5-11.5% Guests/Hour: 480 riders Speed: 22 f/s

Giant AquaTube (enclosed flume) Typical Height: 25-50 ft Typical Length: 250-450 ft Width: 4 ft 6 in Slope: 11-12% Guests/Hour: 480 riders Speed: 22 f/s

U.S. Parks and Recreation Guide 6

Redesigned with Big Thrills and **Smaller Footprints**

The best waterslide in the world!

Iconic Slides

Smaller in size, with just as much excitement! WhiteWater's in-house team of experts has redesigned its award-winning signature waterslides to offer the same phenomenal experience with a reduced footprint for the parks and recreation market. Our redesigned iconic waterslides offer high entertainment value and quality without the large waterpark expense.







Iconic Slides:

Boomerango Champagne Bowl Constrictor Master Blaster® Multi-Lane Mat Racer Python , Rattler Space Bowl Super Bowl Whizzard





Tallest! Fastest! Steepest!

Thrills

Give them something to talk about!

Built with a balance of safety and thrill in mind, these high speed slides generate an adrenaline pumping, heart-pounding, head-rushing experience and are guaranteed to give thrill seekers something to talk about.







AquaTube

An enclosed high speed waterslide

 $\mathsf{AquaLoop}^{^{\mathsf{TM}}}$

The world's first inverted looping waterslide

Flatline Loop

An AquaTube™ with a flattened figure-eight section



Speed Slide

A wavy, serpentine-like open waterslide Freefall

An open waterslide with a straight steep drop Freefall Plus

Freefall waterslide with enclosed AquaTube™ at entrance Safety Standards

AquaDrop

A thrilling waterslide with an AquaLaunch capsule at entrance

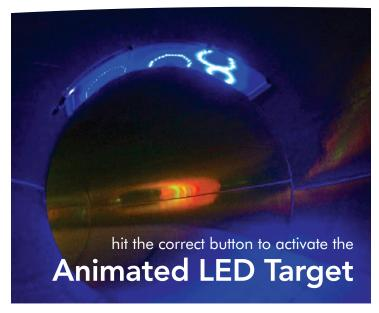
Destroying Barriers Between



An industry game-changing phenomenon!

Slideboarding is pushing tradition into the future by transforming a classic waterpark experience into the world's first video game integrated waterslide. Take control of your experience, hitting the matching buttons as you zoom down the slide, activating as many of the dynamic targets as you can. Can you beat the high score?











11 WhiteWater U.S. Parks and Recreation Guide | 12

Bigger Smiles

Kids' Slides

Big thrills for the little ones!


Designed specifically with gentle speeds and slopes into shallower pools to ensure a safe and fun experience. Options include inner-tube and body slides or add a little variety with a mini multi-lane and ramp slide. Kids' sized iconic waterslides provide little ones with an equivalent play experience.













Iconic waterslides available as a Kid's Slide:

AquaSphere Boomerango (shown, left) Rattler



AquaPlay™

Small footprint, maximum interactivity!

A reduced footprint AquaPlay™ structure is perfect for smaller aquatic facilities or areas catering to younger children. AquaPlay™ is an active and colorful water play structure that provides the experience of a standalone waterpark all on its own. Hours of fun and loads of spray elements guarantee high total value for the entertainment dollar.







Life Floor is our recommended surface for on and below multi-level play structures.



Steel standpipe Galvanized coating and paint preparation Special epoxy primer Top coat polyurethane finish Second coat - chemical resistant polyurethane finish (standpipes in water)

on Demand

A Rust-Free Environment

Stainless steel and galvanized piping are finished with a premium coating system that keeps your AquaPlay™ looking brand new for years.



Patented Technology 5194048; 5662525; 5405294; 5967901; 6786830; 5820471; 6132318; 6210287; 6569023

Nylon coated valve

The New Essential Waterpark Experience



$Aqua Course^{\tau M}$

An ORIGINAL WhiteWater innovation! AquaCourse™ is a harnessed multilevel play experience that allows each member of the family to choose their own level of adventure. It is the only play structure in the industry that integrates water into an exhilarating water-based Ropes Course, where guests traverse towers and bridges while safely harnessed in.



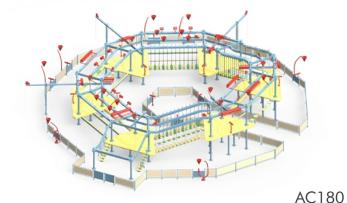












4 customizable models to fit your space and budget:

AC60 AC180 Footprint: 15 x 29 m (50 x 95 ft) Footprint: 24 x 24 m (80 x 80 ft)

AC240 (2 levels)

Footprint: 21 x 21 m (70 x 70 ft) Footprint: 21 x 21 m (70 x 70 ft)

17 WhiteWater U.S. Parks and Recreation Guide 18

In-House Design and Manufacturing Ensures the Highest Quality



Theming

Create a truly immersive experience!

Let WhiteWater's design professionals create your custom theme for any AquaPlay™ or AquaCourse™ structure.

Our in-house team of experts is just the beginning of our commitment to quality and attention to every detail to produce the best product available on the market today.











Hand-crafted, custom theming

Every custom piece of theming is hand-carved by the best carving artists in the industry with a high attention to detail. After a piece is hard coated for product longevity, WhiteWater's talented artists bring it to life with specific paint that resists fading and deterioration from water, UV rays and natural wear.

U.S. Parks and Recreation Guide 20

AquaSpray™

A playful adventure for all ages!

AquaSpray™ is a series of individual water elements that kids can interact with and be sprayed by. A myriad of bright and colorful AquaSpray™ elements add another layer of excitement and energy to any aquatic facility, no matter the size.

Deliver high entertainment value by ensuring even the littlest visitors have somewhere to play.







Life Floor is our recommended surface for on and below multi-level play structures.







Over 30 ways to play including:

Mini Rain Forest Umbrella Jets Gadgets & Gizmos Water Windmill Pipe Falls ...and more!

21 WhiteWater U.S. Parks and Recreation Guide 22



EST. 1980

WhiteWater was born in 1980 with one clear purpose, to create places where

We achieve this by standing alongside our customers from concept to completion of award-winning attractions, from slides to water rides and everything in between. We aim to inspire our clients by unleashing our creativity to realize their ambitions; we craft solutions which make each park unique. We are dedicated to making products that operators can count on, because we understand the importance of reliability and efficiency on the bottom line.

As market leaders, we put our success down to our attitude, in all our years we've never once forgotten why we're here – to help parks solve problems, create immersive experiences, and delight quests all over the world.

We're here to create places where fun can thrive

Parks and Recreation (Denver) +720 405 6040

Head Office (Vancouver) +1.604.273.1068 whitewater@whitewaterwest.com www.whitewaterwest.com Asia Pacific Office (Shanghai) +86 21 32567586 whitewater@whitewaterwest.cn Middle East Office (Dubai +971 (0) 4 422 9318

Europe Office (Munich +49 89 904 2282 30